Year 3 Home Learning - Week 1

DAY	ENGLISH	Phonics	Spelling	MATHS
1	https://www.literacyshed.com/cloudylesson.htmlWatch the clip above. All of the activities this week will be based on this clip. Complete the 'questions to ask' page and the 'emotions page'.Link to work activities: https://www.literacyshedplus.com/en- us/resource/a-cloudy-lesson-ks1-activity- pack	Lesson 1: 'ai' worksheet	Choose 5 year 3/4 spellings. (Find list below) Try writing them in rainbow colours. Write each one 5 times in the air! Try saying each one in a sentence.	For maths learning you will be using the website: My mini maths. https://myminimaths.co.uk/year-3-mini-maths/ Scroll down the page to WEEK 01 Choose any MONDAY activity . If you press on the videos they will show you an explanation of how to do the questions. Answers are also on the page so you can mark your work after you've had a go!
2	Watch the clip again to remind youWatch the clip again to remind youComplete the 'keep your eyesopen' page and start the 'comicstrip' pageRemember to take time on yourcomic strip and make it reallybeautiful!	Lesson 2: 'ar' worksheet	Choose 5 year 3/4 spellings. (Find list below) Write them out but make sure all the vowels (a,e,I,o,u) are in red.	https://myminimaths.co.uk/year-3-mini-maths/ Scroll down the page to WEEK 01 Choose any TUESDAY activity . If you press on the videos they will show you an explanation of how to do the questions. Answers are also on the page so you can mark your work after you've had a go!
3	Complete your comic strip and make sure it explains everythingyou may want to add more boxes. Can you colour it in?	Lesson 3: 'ch' worksheet	Use each word in a silly sentence. Underline the spelling word in each sentence.	https://myminimaths.co.uk/year-3-mini-maths/ Scroll down the page to WEEK 01 Choose any WEDNESDAY activity . If you press on the videos they will show you an explanation of how to do the questions. Answers are also on the page so you can mark your work after you've had a go!
4	Complete the 'point of view' page and the 'anagrams' page.	Lesson 4: 'ee' worksheet	Make a mini- dictionary. Sort the words into alphabetical order then write them out with a definition.	https://myminimaths.co.uk/year-3-mini-maths/ Scroll down the page to WEEK 01 Choose any THURSDAY activity . If you press on the videos they will show you an explanation of how to do the questions. Answers are also on the page so you can mark your work after you've had a go!
5	Now choose from the remaining activities and decide which ones you would like to complete. If you finish, there are more suggested activities on the first page!	Lesson 5: 'ng' worksheet	How often can you write the word correctly in one minute?	https://myminimaths.co.uk/year-3-mini-maths/ Scroll down the page to WEEK 01 Choose any FRIDAY activity . If you press on the videos they will show you an explanation of how to do the questions. Answers are also on the page so you can mark your work after you've had a go!

Spelling – Year 3 and 4 spelling list

accident	century	experiment	interest	particular	remember
accidentally	certain	extreme	island	peculiar	sentence
actual	circle	famous	knowledge	perhaps	separate
actually	complete	favourite	learn	popular	special
address	consider	February	length	position	straight
answer	continue	forward(s)	library	possess	strange
appear	decide	fruit	material	possession	strength
arrive	describe	grammar	medicine	possible	suppose
believe	different	group	mention	potatoes	surprise
bicycle	difficult	guard	minute	pressure	therefore
breath	disappear	guide	natural	probably	though
breathe	early	heard	naughty	promise	(although)
build	earth	heart	notice	purpose	thought
busy	eight	height	occasion	quarter	through
business	eighth	history	occasionally	question	various
calendar	enough	imagine	often	recent	weight
caught	exercise	increase	opposite	regular	woman
centre	experience	important	ordinary	reign	women

Phonics: Lesson 1:

Match the ai pictures and words.








Write the words from the word bank under the correct pictures then find them in the grid below.

Word Bank

End 11			wor	d Bank	<												
		6 0 0 0 0 0 0 0 0 0 0 0 0 0 0 0 0 0 0 0		brain			ma	ül		r	rain			tail			
				chain			ра	il		:	sail			train			
				Jon S								¥	Ő	P			
				L	J	Α	R	J	С	Ι	Μ	Е	Μ	J			
				В	0	Ζ	У	Q	Н	S	х	0	J	I			
				В	R	Α	Ι	Ν	Α	Α	Ρ	Н	F	R			
Brain mail r	ain tail chain p	oail sail train ¦		Μ	Μ	Α	I	L	I	I	Α	т	Α	Е			
				Т	V	н	Н	С	Ν	L	Ι	Α	S	Μ			
				т	R	Α	I	Ν	R	L	L	I	U	Ζ			
				Μ	R	Α	Ι	Ν	S	Е	V	L	S	Μ			



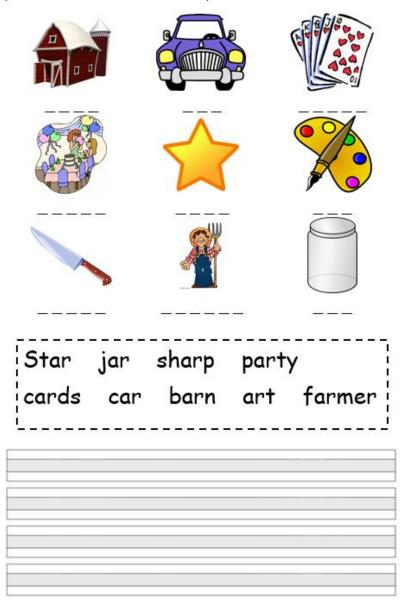








Match the ar words with their pictures:




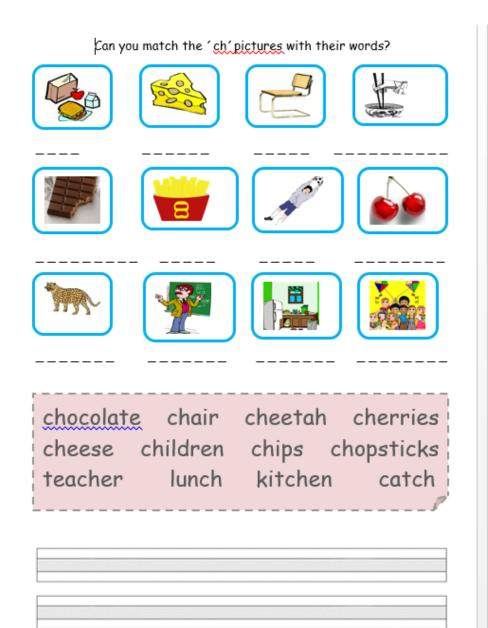
AR Word Search

Write the words from the word bank under the correct pictures and then find them in the grid below.

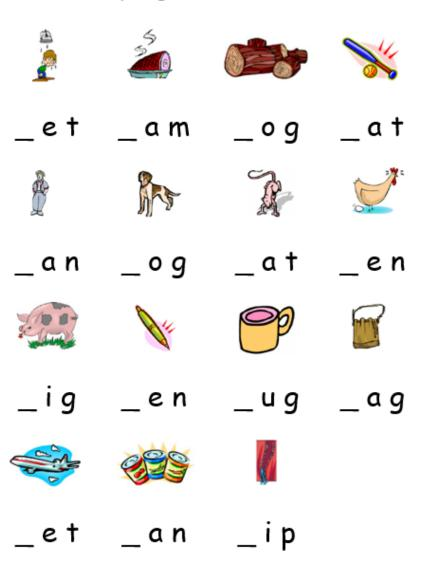
Word Bank

arm	car	dark	farm
jar	park	shark	star






Can you guess the words?



Phonics Lesson 4

Can you match the ee words with their pictures?



Write the words from the word bank under the correct pictures then find them in the grid below.

Word Bank bee feet sheep queen eel seed teeth jeep Т Е E H S G Τ Q P D L K V D JHQQO E K S Е QK U Ι w U V F S E G 0 B G B A R A н т K ТМЕ E т A E Y F DHMF JUSNCHP O V N E J В E SQLXNV E ZD P E S E LAQHPS 0 FWE Ι E E N EFQVHWPNET P BJD Α ABUKJQUEENNQUED

Ng Can you match the words with the right pictures?



Write the words from the word bank under the correct pictures then find them in the grid below.

Word Bank king bang sing wing fang ring swing wrong ТХІ S S J w F G Q v R Т N х 7 w G S B Т G Τ Τ Т Ν N M B G κ R N Ν R Q G D F N S Ν Т S G G Ο v G U Ν R G G В ANG W B КУ Т ww